

International Journal of Advanced Research in Computer and Communication Engineering ISO 3297:2007 Certified Vol. 6, Issue 8, August 2017

Study and Analysis on Image Edge finding, Noises with Histogram Model

Pundaraja¹, Tejaswini.D¹, Priyadarshini A. Das¹, Leema.M¹, Megha.M¹

M. Tech Student, Telecommunication Engineering (DCN), Dr. Ambedkar Institute of Technology, Bengaluru, India¹

Abstract: Picture edge location is one of the essential substance of picture preparing. In this paper, we demonstrate another edge location administrator, which is Log Sobel. In the identified result is in ward of iridescence. The analyze comes about demonstrate that the impact for picture handled by Log Sobel administrator is superior to those administrators, including Roberts calculation, Prewitt calculation and Sobel calculation, proposed by forerunner Picture clamor is irregular variety of shine or shading data in pictures, and is generally a part of electronic commotion. It can be created by the sensor and computerized camera. Picture commotion can likewise begin in film grain and in the unavoidable shot clamor of a perfect photon identifier with various noises of image and histogram model is also discussed.

Keywords: Image processing, Image noises, Edge detection, Histogram, operators.

I. INTRODUCTION

We can likewise say that sudden changes of discontinuities in a picture are called as edges. Noteworthy changes in a picture are called as edges. A large portion of the shape data of a picture is encased in edges. sharpness of the picture will increment and picture will progress toward becoming clearer. Honing is inverse to the obscuring. In obscuring, we diminish the edge content and in Sharpening, we increment the edge content. So keeping in mind the end goal to expand the edge content in a picture, we need to discover edges first. Edges can be find by one of the any technique depicted above by utilizing any administrator. In the wake of discovering edges, we will include those edges a picture and in this way the picture would have more edges, and it would look hone.

The first significance of commotion was and stays undesirable flag; undesirable electrical changes in signals got by AM radios caused capable of being heard acoustic clamor. By relationship undesirable electrical vacillations themselves came to be known as "noise". Image clamor seems to be, obviously, quiet. The extent of picture commotion can extend from practically impalpable bits on a computerized photo taken in great light, to optical and radioastronomical pictures that are completely clamor, from which a little measure of data can be inferred by modern preparing.

II. PROPOSED WORK

A. SOBEL OPERATOR

The sobel edge indicator figures the angle by utilizing the discrete contrasts amongst lines and sections of a 3X3 neighborhood. The sobel administrator depends on convolving the picture with a little, detachable, and whole number esteemed channel. In beneath a sobel edge discovery veil is given which is utilized to register the angle in the x (vertical) and y (flat) headings. sobel is utilized as a part of picture preparing and PC vision, especially inside edge identification calculations where it makes a picture stressing edges.

-1	-2	-1	-1	0	1
0	0	0	-2	0	2
1	2	1	-1	0	1
G _x			$\mathbf{G}_{\mathbf{y}}$		

B. PREWITT OPERATOR

Prewitt administrator edge recognition veils are the one of the most seasoned and best comprehended techniques for distinguishing edges in pictures The Prewitt edge finder utilizes the accompanying cover to rough carefully the primary subsidiaries Gx and Gy. The accompanying is a prewitt cover used to register the inclination in the x (vertical) and y (flat) bearings. The Prewitt is utilized as a part of picture preparing, especially inside edge identification calculations.



International Journal of Advanced Research in Computer and Communication Engineering

ISO 3297:2007 Certified

Vol. 6, Issue 8, August 2017

Actually, it is a discrete separation administrator, figuring an estimate of the slope of the picture power work. The Prewitt administrator depends on convolving the picture with a little, divisible, and whole number esteemed channel in flat and vertical headings and is in this manner generally modest as far as calculations prefer Sobel and Kayyali administrators.

-1	-1	-1	-1	0	1
0	0	0	-1	0	1
1	1	1	-1	0	1
G _x			Gy		

C. ROBERTS OPERATOR

The Roberts cross administrator is utilized as a part of picture handling and PC vision for edge identification. It was one type of the principal edge identifiers and was at first proposed by Lawrence R in 1963. As a differential administrator, the thought behind the Roberts administrator is to estimated the angle of a picture through discrete separation m which is accomplished by registering the whole of the squares of the contrasts between corner to corner neighboring pixels.

D. CANNY EDGE OPERATOR

The Canny edge identifier is an edge recognition administrator that uses a multi-organize calculation to recognize an extensive variety of edges in pictures. It was produced by John F. Shrewd in 1986. Vigilant likewise created a computational hypothesis of edge identification clarifying why the procedure works. Canny edge location is a method to remove valuable auxiliary data from various vision objects and drastically decrease the measure of information to be handled. It has been broadly connected in different PC vision frameworks. Vigilant has discovered that the necessities for the use of edge recognition on differing vision frameworks are generally comparable. In this manner, an edge recognition answer for address these prerequisites can be actualized in an extensive variety of circumstances.

E. HISTOGRAM OF IMAGE

A picture histogram is a kind of histogram that goes about as a graphical portrayal of the tonal dissemination in an advanced image. By taking a gander at the histogram for a particular picture a watcher will have the capacity to judge the whole tonal circulation initially. Picture histograms are available on numerous current computerized cameras. Picture takers can utilize them as a guide to demonstrate the dissemination of tones caught and whether picture detail has been lost to extinguished features or passed out shadows. This is less valuable when utilizing a crude picture design, as the dynamic scope of the showed picture may just be a guess to that in the crude document. The left half of the flat hub speaks to the dark and dim territories, the canter speaks to medium dim and the correct hand side speaks to light and unadulterated white regions. The vertical pivot speaks to the span of the zone that is caught in every single one of these zones. In this way, the histogram for an exceptionally dim picture will have the lion's share of its information focuses on the left side and focal point of the chart. Then again, the histogram for a splendid picture with couple of dull territories as will have the majority of its information focuses on the correct side and focal point of the diagram.

F. SALT AND PEPPER NOISE

Fat-tail dispersed or "hasty" commotion is infrequently called salt-and-pepper clamor or spike noise. An picture containing salt-and-pepper clamor will have dim pixels. This kind of clamor can be caused by simple to-advanced converter blunders, bit mistakes in transmission, etc. It can be for the most part disposed of by utilizing dim casing subtraction, middle separating and inserting around dull/splendid pixels.

G. GAUSSIAN NOISE

A normal model of picture clamor is Gaussian, added substance, autonomous at every pixel, and free of the flag force, caused essentially by Johnson– Nyquist commotion (warm commotion), including what originates from the reset commotion of capacitors kTC noise. Enhancer commotion is an imperative bit of the "read clatter" of a photo sensor, that is, of the consistent fuss level in dull zones of the picture. In shading cameras where more heightening is used as a piece of the blue shading occupy than in the green or red channel, there can be more uproar in the blue channel. At higher exposures, in any case, picture sensor commotion is commanded by shot clamor, which is not Gaussian and not autonomous of flag power.

H. SPECKLE NOISE

Most by far of surfaces manufactured are amazingly harsh on the size of the wavelength. Pictures got from these surfaces by sound imaging frameworks, for example, laser, SAR, and ultrasound experience the ill effects of a typical



International Journal of Advanced Research in Computer and Communication Engineering ISO 3297:2007 Certified

Vol. 6, Issue 8, August 2017

marvel called dot. Dot, in the two cases, is fundamentally because of the obstruction of the returning wave at the transducer gap. The birthplace of this commotion is checked whether we display our reflectivity work as a variety of scatterers. Due to the limited determination, whenever we are accepting from an appropriation of scatterers inside the determination cell. These scattered signs include intelligibly; that is, they include helpfully and damagingly depending the relative periods of each scattered waveform.

III. RESULTS

We have obtained the following results by simulating the code using MATLAB 13.0. In fig 1 we can see that the different types of noises which are produced by the original image. In fig 2 we have different types of operators which tends to finding the edge of the image. In fig 3 there is a output of the histogram model to check the contrast of the image.

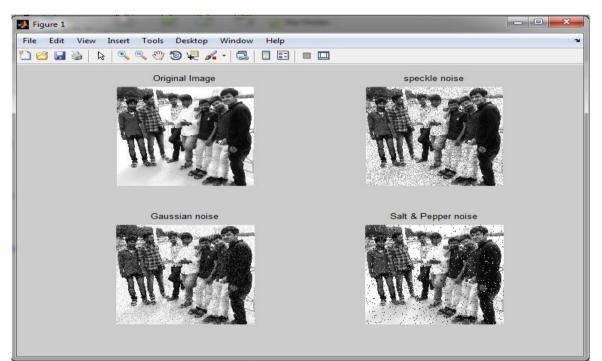



Fig 1: Outputs of various noises





International Journal of Advanced Research in Computer and Communication Engineering

ISO 3297:2007 Certified Vol. 6, Issue 8, August 2017

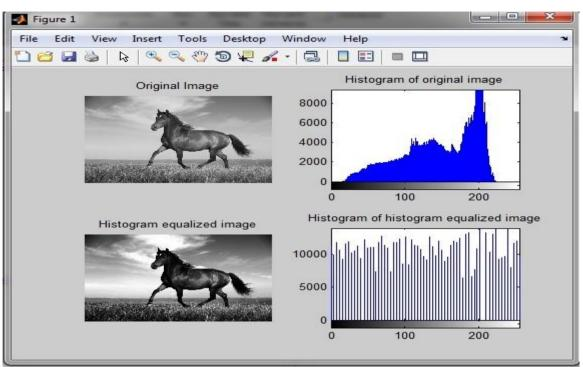


Fig 3: Histogram of the image

IV.CONCLUSION

In this paper the examination and similar investigation of different picture edge location strategies is displayed. Recognizable proof of precise edges of picture objects are imperative for dissecting and measuring some fundamental properties related with an articles and we also observed the different types of noises which are reduces the quality of pictures or images along with this we had seen how the contrast of the image is changes with the histogram.

REFERENCES

- Mamta Juneja, Parvinder Singh Sandhu, Performance Evaluation of Edge Detection Techniques for Images in Spatial Domain, International Journal of Computer Theory and Engineering, Vol. 1, No. 5, December, 2009
- [2] Guowei Yang, Fengchang Xu, Research and analysis of Image edge detection algorithm Based on the MATLAB, Advanced in Control Engineering and Information Science, Nanchang
- [3] P. Janani, J. Premaladha and K. S. Ravichandran, Image Enhancement Techniques: A Study, Indian Journal of Science and Technology, vol 8, No.22, September 2015
- [4] Pinaki Pratim Acharjya, Ritaban Das, Dibyendu Ghoshal, Study on Image Edge Detection Using the Gradients, International Journal of Scientific and Research Publications, Volume 2, Issue 12, December 2012
- [5] www.electronicsforu.com
- [6] www.wikipedia.org

BIOGRAPHIES



Megha M was born on 8th May 1994 in Kollegala, Karnataka, India. She studied her bachelor degree in Electronics and Communication Engineering from GSSS Institute of Engineering and Technology for Womens, Mysuru, Karnataka, India in 2016 and currently pursuing her masters in Digital Communication and Networking in Dr.Ambedkar Institute of Technology, Bengaluru, Karnataka, India. Her research interests include Antenna designs and communication and networking field.



Leema M was born on 20th March 1994 in Jhansi, Uttar Pradesh, India. She studied her bachelor degree in Electronics and Communication Engineering from HKBK College of Engineering, Bengaluru, Karnataka, India in 2016 and currently pursuing her masters in Digital Communication and Networking in Dr.Ambedkar Institute of Technology, Bengaluru, Karnataka, India. Her research interests include Microwaves and Antenna design and communication field.



International Journal of Advanced Research in Computer and Communication Engineering ISO 3297:2007 Certified

Vol. 6, Issue 8, August 2017



Priyadarshini A Das was born on 9th November 1994 in Chikkamangaluru, Karnataka, India. She studied her bachelor degree in Telecommunication Engineering from Dr.Ambedkar Institute of Technology, Bengaluru, Karnataka, India in 2016 and currently pursuing her masters in Digital Communication and Networking in Dr.Ambedkar Institute of Technology, Bengaluru, Karnataka, India. Her research interests include Communication and Networking field.



Tejaswini D was born on 26th April 1995 in Ramanagara, Karnataka, India. She studied her bachelor degree in Electronics and Communication Engineering from Ghousia College of Engineering, Ramanagara, Karnataka, India in 2016 and currently pursuing her masters in Digital Communication and Networking in Dr.Ambedkar Institute of Technology, Bengaluru, Karnataka, India. Her research interests include Digital Communication and Networking field.



Pundaraja was born on 8th October 1994 in Gulbarga, Karnataka, India. He studied his bachelor degree in Electronics and Communication Engineering from Maratha Mandal Engineering College, Belagavi, Karnataka, India in 2016 and currently pursuing his masters in Digital Communication and Networking in Dr.Ambedkar Institute of Technology, Bengaluru, Karnataka, India. His research interests include digital communication systems, Embedded systems design and Networking field.